All Alout Me



Activity Book

Name:


Activity **key**



Find out/ask family.



Talk in your group or class



Write.




Cut and stick

All About Me

All people are different. We have different friends, different families and live in different places.

Fill in this booklet to form a wee story all about you.





Making My **Mark!**


Trace around or draw your hand to leave your mark.



Tell us something about yourself:



We are all connected to different people such as friends, relatives, and teachers. Fill in the diagram with people you are connected to.



Add more legs if you need to!

My Family



Draw some of the people in your family and tell us something about them.





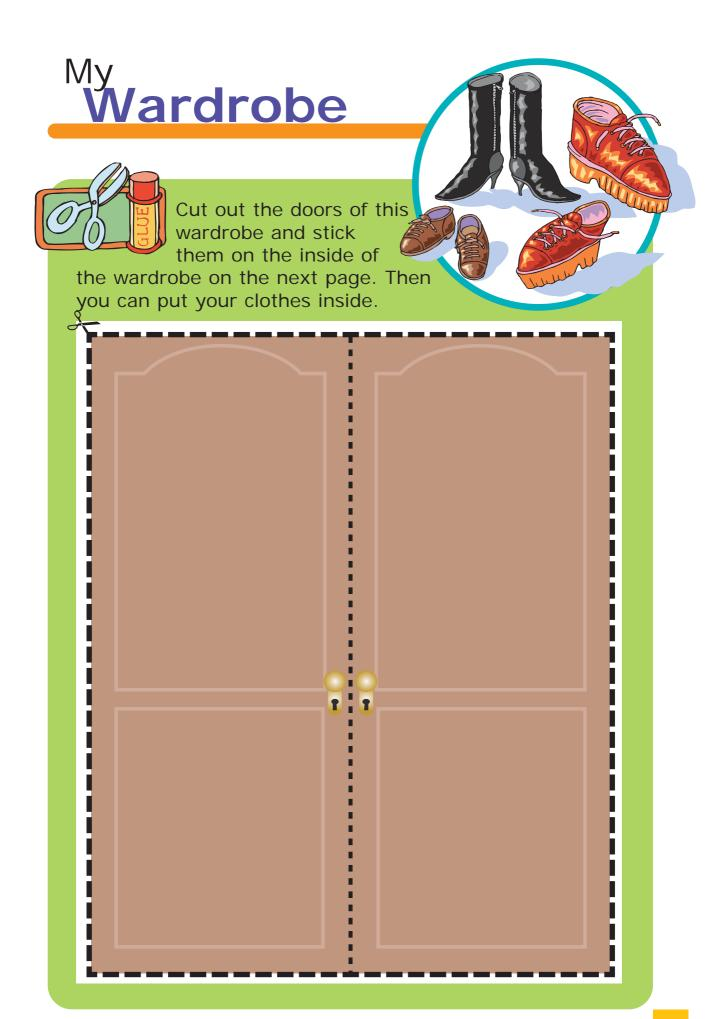
Talk to the other children in your class. Do you have different names for "mum", "dad", "granny", "son" or "daughter"?


My Clothes



wardrobe on the next page. You can draw your own clothes too.







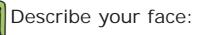
My **Tartan**

Sometimes clothes are made with checked tartan material. There are lots of different kinds and colours of tartan. Colour between the lines to make your own tartan. Make a class display.





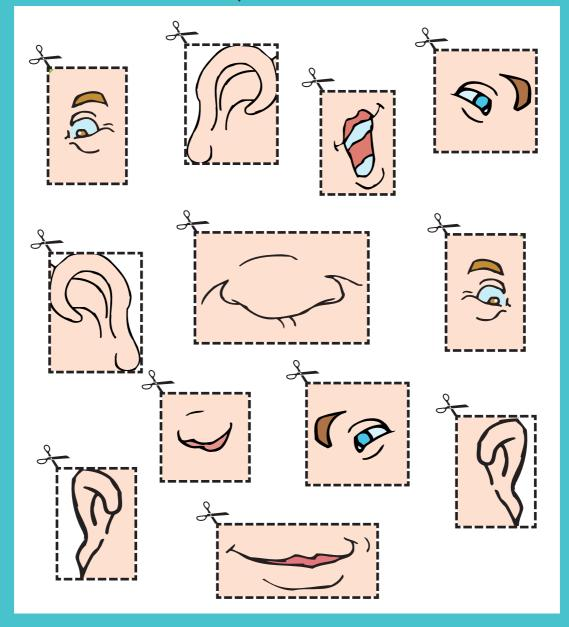
Draw a picture of your face. You may need to look in a mirror!



Make a **Face!**




Cut out or collect pictures of different parts of a face and stick them on the next page to make a funny face!





Sometimes people use different names for these parts of the body. Can you find out about them?

Make a **Face!**




My **Body**

Name as many parts of the body as you can.


Are there any different words for some of these body parts? Ask at home and see if you

can find any other words for :



Challenge: Can you pat your head with one hand while rubbing your tummy with the other hand at the same time? Have a go!


My favourite Food





Cut out your favourite foods and stick them on the plate on the next page. If you prefer you can draw your own foods or cut pictures out of a magazine.

My favourite **Food**

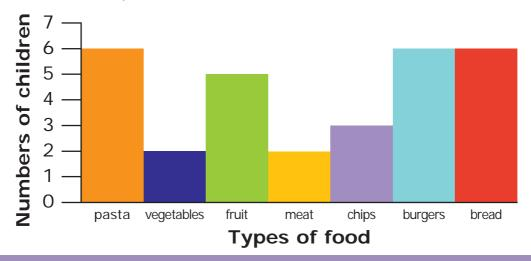


Our favourite **Foods**

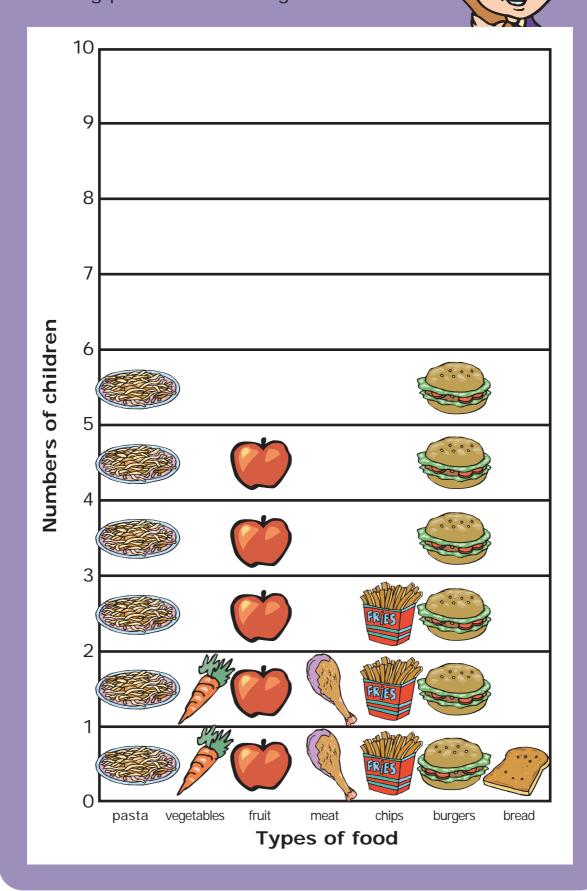
You might now want to find out about the favourite foods of the other children in your class. You could then record the results in a graph. You could begin by taking a tally of which foods children like best. Here is one example of a tally chart.

Kinds of food	Tally	Total number of children
pasta	#	6
vegetables		2
fruit	₩	5
meat		2
chips	III	3
burgers	#1	6
bread		1


You could then record the results on a bar graph or a pictograph. Here are examples:



You could make your own pictogrpah by drawing pictures or sticking them in.....




Our class tally chart




Class graph of our favourite foods






Food from home and food from other places



My **Home**



Draw a picture, diagram, map or make a model of your home.



Where live

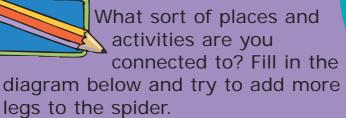


Find out about interesting places or street names where you live.

Write them down or take pictures and stick them below.



More **Connections**





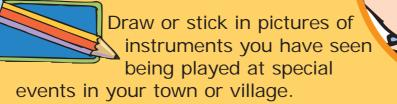
Television







Music where I live





Other things About Me

Use this page to tell us any other things about you, for example about your pets or hobbies.





My **Words**



Do you recognise these words? Draw lines to match words which mean the same thing.



Burn useless

Weans vest

Breeks stream

Neb potato bread

Fadge children

Brae slope, hill


Simmit trousers

Thaveless nose

My Word List

Use the following page to record any interesting words you know or have discovered.

erea.	
word	meaning
I know!	



My Certificate

Complete this certificate and show it to your friends and family. You could stick it up in your classroom or at home.

Well Done Award!

Name:

has successfully completed

All About Me

