

Terrestrial Biomes and Aquatic Ecosystems

YOUR WORLD YOUR TURN

Copyright © Pearson Education, Inc., or its affiliates. All Rights Reserved.

Lesson 1.4 Defining Biomes

Today's Objective: Describe characteristic biotic and abiotic components of aquatic and terrestrial ecosystems.

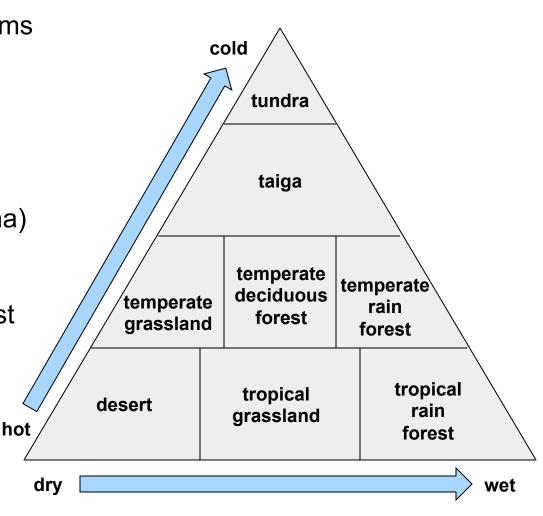
Fossil evidence suggests that the frozen continent of Antarctica was once covered in temperate forest.

Earth's Major Biomes

 Groups of terrestrial ecosystems that share biotic and abiotic conditions

• 10 primary biomes:

- tropical rain forest
- tropical grassland (savanna)
- desert
- temperate rain forest
- temperate deciduous forest
- temperate grassland
- taiga (boreal forest)
- tundra
- freshwater
- marine



Climate and Climatographs

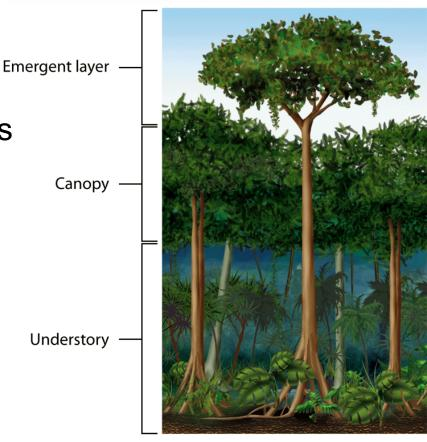
- <u>climate</u>: average conditions, including temperature and precipitation, over long periods of time in a given area
- <u>weather</u>: day-to-day conditions in Earth's atmosphere
- <u>climatographs</u>: Diagrams that summarize an area's average monthly temperature and precipitation
- Each biome has a set of characteristic organisms adapted to its particular climate conditions.



Tropical Rain Forest

- Year-round warm temperatures and at least 2 m (6.6 ft) precipitation a year
- Soil generally nutrient-poor
- Forest canopy, emergent layer, and understory support enormous variety of plants.
- Plants tend to have large, flat leaves and shallow roots.
- Supports more animal species than any other biome; animals tend to be highly specialized.

Did You Know? Some tropical plants (epiphytes) grow high on other plants to access sunlight and do not touch the soil.



Tropical Grassland (Savanna)

- Receives less precipitation than tropical dry forests, but more than deserts; usually has a distinct rainy season
- Grasses interspersed with groups of trees
- Tree growth limited by frequent fires and strong winds
- Plants are adapted to dry conditions; tend to be deciduous with deep roots, thick bark, and waxy coatings on leaves.
- Many animals migrate to find water, or burrow when water is scarce.




Lesson 1.4 Defining Biomes

Desert

- Receives less than 25 cm (9.8 in.) of precipitation per year
- Temperatures vary widely from day to night.
- Plants tend to have thick, leathery leaves, store water in their tissues, and have shallow roots.
- Animals get most of their water from the food they eat, and they tend to be nocturnal. Mammals have exaggerated appendages to help regulate body temperature.

Did You Know? Cactus spines are modified leaves that protect the plant from thirsty animals. Photosynthesis occurs within the green stems and trunks.



Temperate Rain Forest

- Year-round moderate temperatures and heavy rainfall
- Largest extent found in Pacific Northwest of United States
- Characterized by tall evergreen trees, such as cedars and hemlocks, that don't lose leaves annually; many are conifers (produce seed-bearing cones)
- Forest floor is shaded, damp, covered in moss.
- Animals that require moisture, such as amphibians, thrive here.



Olympic Peninsula, Hoh River rain forest

Temperate Deciduous Forest

- Precipitation evenly spread throughout the year
- Varied temperatures (hot summers, cold winters)
- Plants tend to be broad-leafed and deciduous.
- Soil is enriched with nutrients from annual leaf drop.
- Animals may migrate, hibernate, or store food to survive cold conditions.





Temperate Grassland (Prairie)

- Moderate seasonal precipitation and fairly extreme seasonal temperatures; droughts and fires common
- Not enough precipitation to support large trees; grasses, which grow from their base, thrive despite droughts, fires, animals grazing
- Animals are adapted to deal with lack of cover.
- Soil tends to be rich in nutrients; most of world's grasslands have been converted to farmland.







Taiga (Boreal Forest)

- Long, cold winters; short, cool summers
- Nutrient-poor, slightly acidic soils
- Low species diversity
- Coniferous trees with waxy needles and conical shape, adapted to harsh, snowy conditions are common.
- Animals feed, breed, and care for young mostly during short warm season; year-round residents tend to have thick insulation and small extremities that maintain heat.



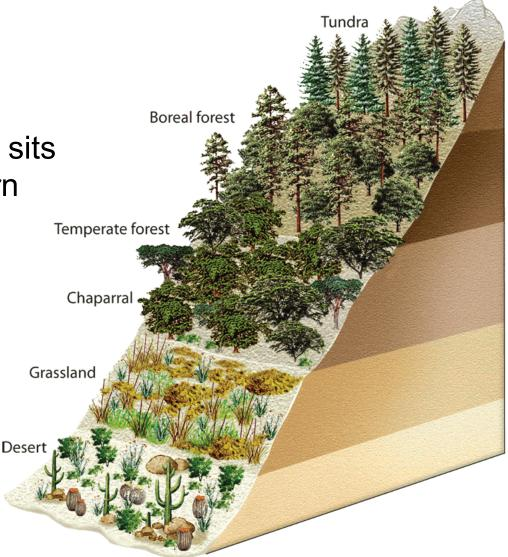
Tundra

- Extremely cold, dark winters; relatively sunny and cool summers
- Found at very high latitudes in the Northern Hemisphere
- Harsh winds, nutrient-poor soil, and freezing temperatures limit plant growth; no tall trees; mosses and lichens common
- Characterized by permafrost (underground soil that is frozen year-round)
- Birds and caribou migrate to the tundra during the mild summer to feed on insects and lichens; only a few species live here year-round.



Polar Ice and Mountains

- Not classified as biomes
- No land under polar ice in Northern Hemisphere; ice sits atop Antarctica in Southern Hemisphere
- Very few plants; most life is in surrounding ocean
- Mountain communities change with elevation, similar to how biome communities change with latitude.



Lesson 1.4 Defining Biomes

75% of Earth's surface is covered by water.



Today's Objective: Describe characteristic biotic and abiotic components of aquatic and terrestrial ecosystems.

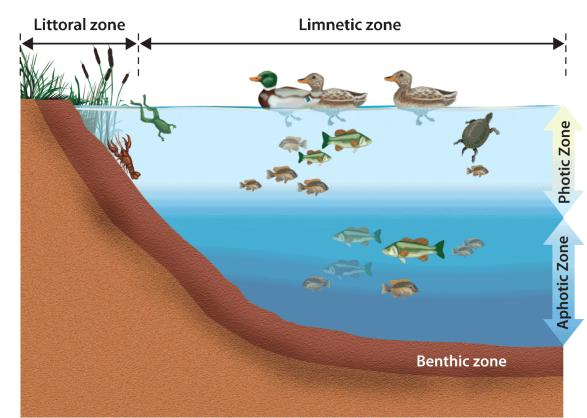
Describing Aquatic Ecosystems

- <u>salinity</u>: the amount of dissolved salt present in water
- Ecosystems are classified as salt water (marine), fresh water, or brackish depending on salinity.
- Photosynthesis tends to be limited by light availability, which is a function of depth and water clarity.
- Aquatic ecosystems are either flowing or standing.
- <u>aquatic ecosystem zones</u>: photic, aphotic, benthic



Freshwater Ecosystems: Ponds, Lakes, Inland Seas

- Salinity is less than 0.5 ppt (parts per thousand)
- Ponds and lakes are similar, except in size, but inland seas contain organisms adapted for open water.
- Ponds and lakes are divided horizontally into zones: littoral and limnetic



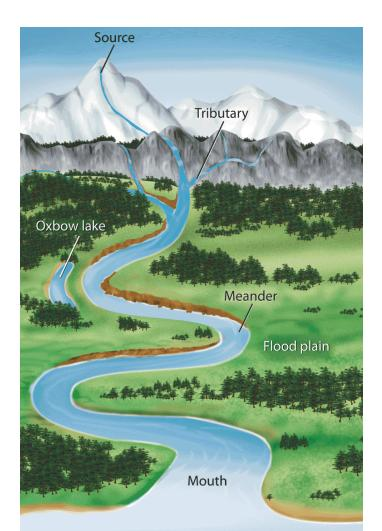
Freshwater Ecosystems: Wetlands

- <u>wetlands</u> areas of land flooded with water at least part of the year
- Include freshwater marshes, swamps, bogs, and fens
- Wetlands prevent flooding, recharge aquifers, filter pollutants, and provide habitats.



Freshwater Ecosystems: Rivers and Streams

- Bodies of surface water that flow downhill, eventually reaching an ocean or inland sea
- <u>watershed</u>: the area of land drained by a river and its tributaries
- Characteristics, such as dissolved oxygen, temperature, water speed, organisms, and others, change from source to mouth.



Estuaries

- <u>estuary</u> occurs where a river flows into the ocean or an inland sea
- Coastal estuaries are brackish ecosystems; organisms must tolerate wide salinity and temperature ranges.
- Coastal estuaries are home to salt marshes and mangrove forests.
- Like wetlands, estuaries help prevent flooding and soil erosion as well as provide habitats.



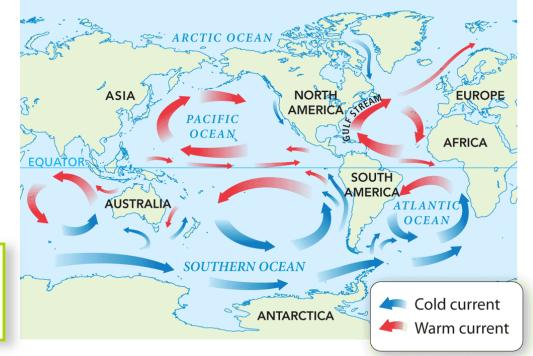
Everglades, Florida, wetlands

Did You Know? Salt marshes and mangrove forests are two of the most productive ecosystems on Earth.

Marine - Oceans

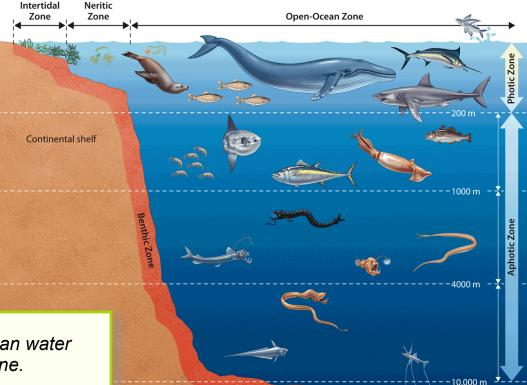
- Currents are driven by water temperature and density differences, wind, and gravity.
- Surface winds and heating generate vertical currents that transport nutrients and oxygen.
- horizontal ocean zones: intertidal, neritic, open ocean
- vertical ocean zones: photic, aphotic, benthic

Did You Know? If the water in the oceans evaporated, a 60 m (200 ft) deep layer of salt would be left behind.



Ocean Ecosystems

- <u>intertidal</u>: highly diverse; extreme range of temperature, moisture, and salinity
- <u>neritic</u>: productive kelp forests and coral reefs provide habitats and help protect shorelines from erosion.
- open ocean: low productivity due to low light penetration; phytoplankton base of food chain; deep sea organisms and hydrothermal vent communities



Did You Know? Over 90% of ocean water on Earth is in the open ocean zone. Assignment: Answer the following questions about terrestrial and aquatic ecosystems on a separate piece of paper.

- 1) List some examples of biotic components of ecosystems.
- 2) List some examples of abiotic components of ecosystems.
- 3) Explain the difference between climate and weather.
- 4) Describe how the biotic components of terrestrial ecosystems are suited for their environments.
- 5) Describe how the biotic components of aquatic ecosystems are suited for their environments.
- 6) Describe how the abiotic components of an ecosystem determine the type of biome it is classified as.

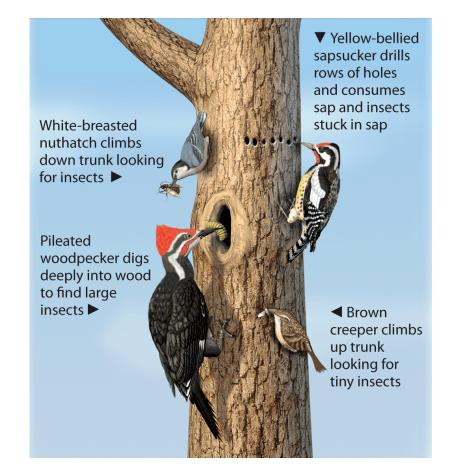
Lesson 1.5 Species Interactions

Warm Up: Discuss why there are more producers in the food chain than consumers. Today's Objective: Describe how energy flows through an ecosystem.

> The sun provides the energy for almost all of the ecological communities and species interactions on Earth.

Competition

- Organisms compete when they seek the same limited resources.
- In rare cases, one species can entirely exclude another from using resources.
- To reduce competition, species often partition resources, which can lead to character displacement.



Lesson 1.5 Species Interactions

Predation (+/-)

- <u>predation</u> the process by which a predator hunts, kills, and consumes prey
- Causes cycles in predatory and prey population sizes
- Defensive traits such as camouflage, mimicry, and warning coloration have evolved in response to predator-prey interactions.
- Some predator-prey relationships are examples of coevolution, the process by which two species evolve in response to changes in each other.



Rough-Skinned Newt

Did You Know? A single roughskinned newt contains enough poison to kill 100 people. Unfortunately for the newt, its predator, the common garter snake, has coevolved resistance to the toxin.

Parasitism and Herbivory (+/-)



- parasitism one organism (the parasite) relies on another (the host) for nourishment or for some other benefit
- <u>herbivory</u> an animal feeding on a plant

Hookworm (a parasite)

Did You Know? One study of Pacific estuaries suggests that parasites play an important role in keeping these ecosystems healthy by controlling host populations.

Mutualism (+/+) and Commensalism (+/0)



Lichen: a symbiotic relationship between a fungus and a photosynthetic partner, such as an alga

- <u>mutualism</u> a relationship in which two or more species benefit
- <u>commensalism</u> a relationship in which one species benefits while the other is unaffected

Did You Know? Symbiosis describes a long-lasting and physically close relationship between species in which at least one species benefits.

Primary Producers (Autotrophs)

- Capture energy from the sun or from chemicals and store it in the bonds of sugars, making it available to the rest of the community
- Energy from the sun is captured by plants, algae, or bacteria through photosynthesis.
- Energy from chemicals is captured by some bacteria through chemosynthesis.



Did You Know? Deep-sea vents, far from sunlight, support entire communities of fish, clams, and other sea animals, which depend on energy converted through chemosynthesis.

Consumers (Heterotrophs)

- Rely on other organisms for energy and nutrients
 - herbivores plant-eaters
 - carnivores meat-eaters
 - **<u>omnivores</u>** combination-eaters
 - <u>detritivores</u> and <u>decomposers</u> recycle nutrients within the ecosystem by breaking down nonliving organic matter
- Use oxygen to break bonds in sugar and release its energy through cellular respiration (primary producers do this, too)

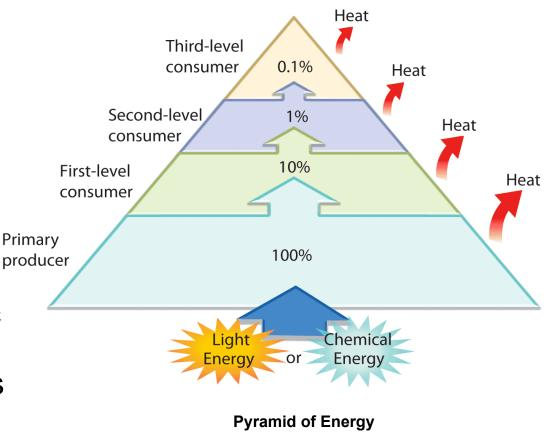


California Condor

Did You Know? Scavengers, such as vultures and condors, are just large detritivores.

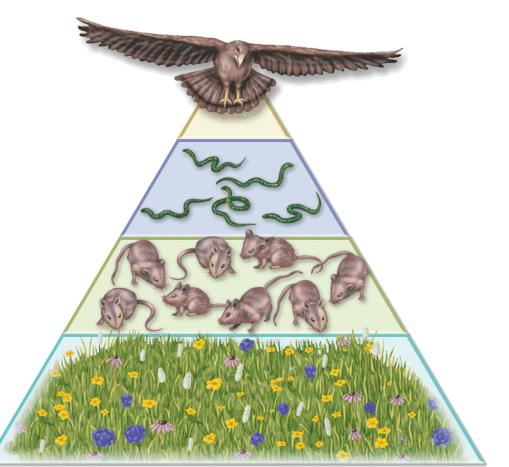
Energy in Communities

- <u>trophic level</u> an organism's rank in a feeding hierarchy
- Primary producers always occupy the first trophic level of any community.
- In general, only about Pri pro 10% of the energy available at any trophic level is passed to the next; most of the rest is lost to the environment as heat.



Numbers and Biomass in Communities

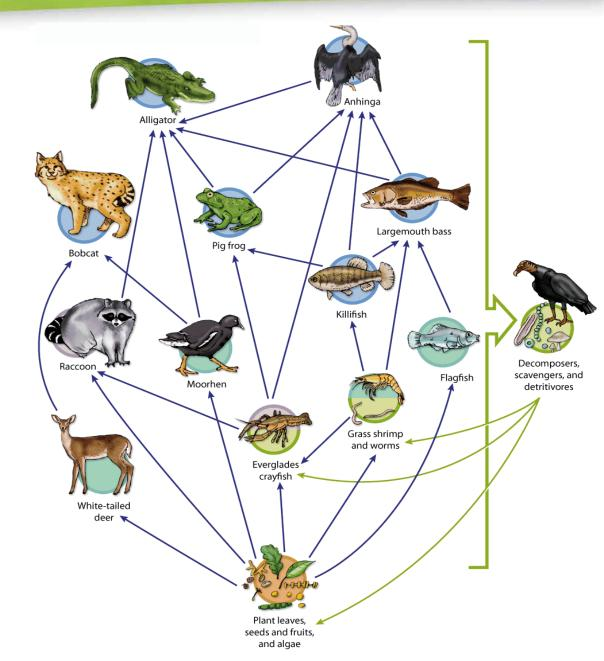
- A trophic level's biomass is the mass of living tissue it contains.
- In general, there are more organisms and greater biomass at lower trophic levels than at higher ones.



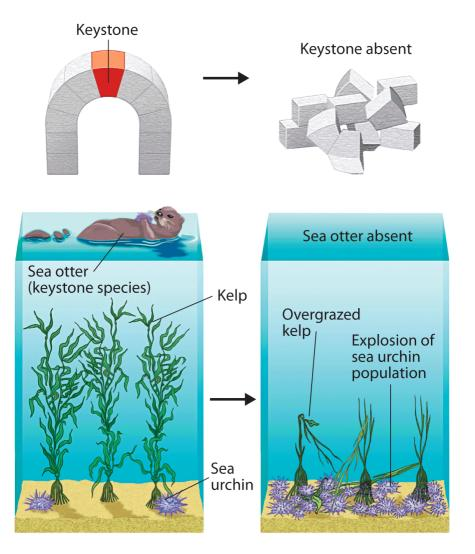
Lesson 1.5 Species Interactions

Food Chains and Webs

- <u>food chain</u> linear series of feeding relationships
- <u>food web</u> shows the overlapping and interconnected food chains present in a community



Keystone Species



- Species that have strong and/or wide-reaching effects on a community
- Removal of a keystone species can significantly alter the structure of a community.

Invasive Species

- Nonnative organisms that spread widely in a community
- A lack of limiting factors such as predators, parasites, or competitors enables their population to grow unchecked.
- Not all invasive species are harmful.

Did You Know? Although the European honeybee is invasive to North America, it is beneficial because it pollinates our agricultural crops.



Ticket Out: Complete the Quizdom Check on energy flow through an ecosystem.

Lesson 1.5 Species Interactions

Quizdom Check

- 1) About _____ percent of energy makes it on to the next trophic level.
 - A) 5 B) 10 C) 50 D) 100
- 2) In mutualism, <u>ALL</u> species benefit. *True or False*
- 3) _____ are linear feeding relationships.A) Food chains B) Food webs
- 4) Most of the organisms at the lowest trophic level are **consumers**. **True or False**
- 5) Invasive species will experience exponential growth because there are no limiting factors for them.

True or False